

Risk Classification of **Medical Devices***

* Non-IVD medical devices

Rama Sethuraman

Director, Medical Devices, Medical Devices Cluster, Health Sciences Authority, Singapore





Medical Device Definition

'Medical device' means any instrument, apparatus, implement, machine, appliance, implant, reagent for in vitro use, software, material or other similar or related article, intended by the manufacturer to be used, alone or in combination, for human beings, for one or more of the specific medical purpose(s) of:

- diagnosis, prevention, monitoring, treatment or alleviation of disease,
- diagnosis, monitoring, treatment, alleviation of or compensation for an injury,
- investigation, replacement, modification, or support of the anatomy or of a physiological process,
- supporting or sustaining life,
- control of conception,
- disinfection of medical devices,
- providing information by means of in vitro examination of specimens derived from the human body;

and doesnot achieve its primary intended action by pharmacological, immunological or metabolic means, in or on the human body, but which may be assisted in its intended function by such means.



Medical Devices - Simplified



Medical Devices

- For Human
- Any Instrument/Appliance, etc.
- Not primarily by Pharmacological means

Intended Use by Manufacturer

- Diagnoses/Prevention/Monitoring /Treatment
 - Injury/Diseases/Anatomy/Physi ological Processes
- In Vitro exam for diagnostic purposes



- Sustain life
- Control conception
- Disinfection of medical devices





Medical Device Classification



Why Classify Medical Devices by Risk?

- To ensure appropriate level of regulatory control depending on risk level of device
- To identify the inherent risks present in each device

Not feasible to subject all medical devices to the most rigorous conformity assessment procedures available.

What Determines a Device's Risk?

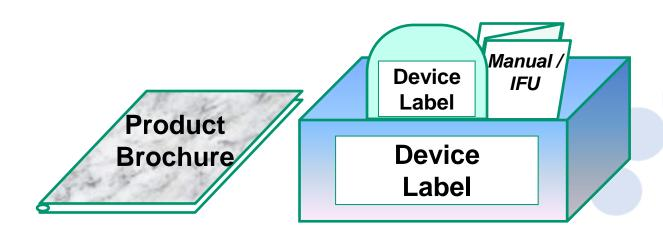
What makes a product fall in a certain risk class?

- **Intended purpose**
- **Indications**

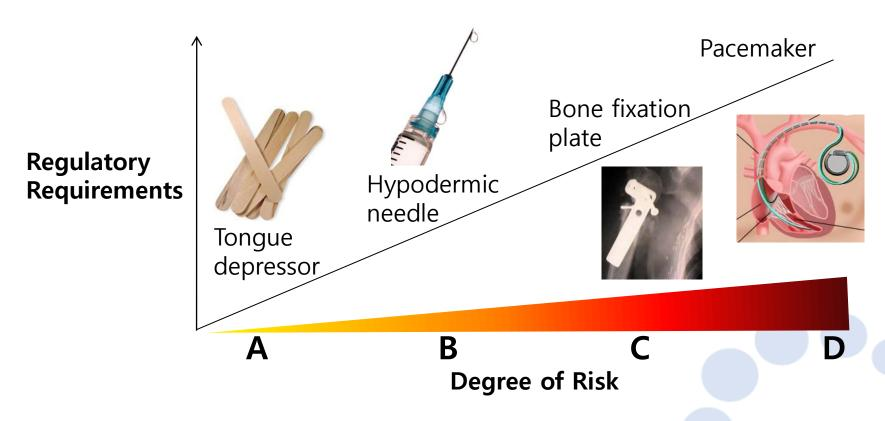
The actual classification of each device depends on the claims made by the manufacturer and on its intended use.

Where can I find the Intended Use & Indications?

- Data supplied by the manufacturer with regards to the device
- On the labelling, in the instructions for use and/or in promotional materials.



Regulatory controls should be proportional to the level of risk of a medical device.



The level of regulatory control should increase with increasing degree of risk.



General Medical Device Risk Classification

IMDRF Principles of Medical Devices Classification

<u>imdrf.org/sites/default/files/docs/ghtf/final/sg1/technical-docs/ghtf-sg1-n77-2012-principles-medical-devices-classification-121102.pdf</u>

HSA's Guidance on Risk Classification of Medical Devices

HSA Risk Classification of General Medical Devices

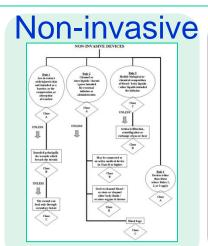
hsa.gov.sg/docs/default-source/medical-devices/gn-13-r2-1-guidance-on-the-risk
classification-of-general-medical-devices-(18sep-pub).pdf?sfvrsn=32a1e2ab 2

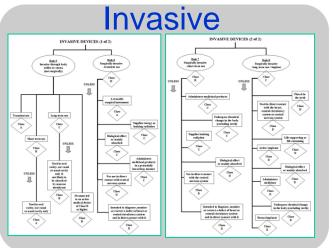


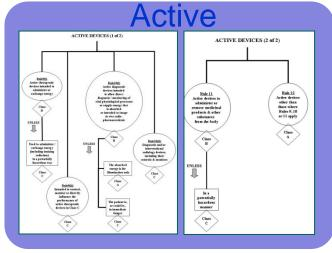
HSA's Medical Device Risk Classification Tool

https://www.hsa.gov.sg/medical-devices/registration/risk-classification

Risk Classification Decision Trees

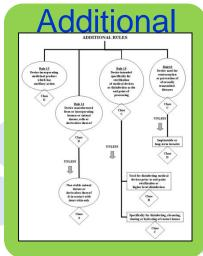


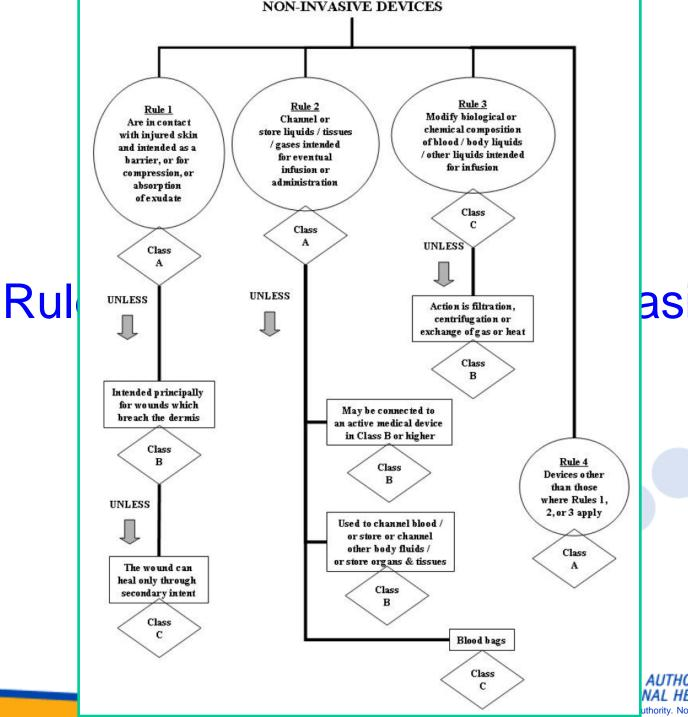




Found in **HSA Guidance**, **Appendix A**

- Consult appropriate decision tree
- Find relevant rule within decision tree
- Determine risk class by following tree branches





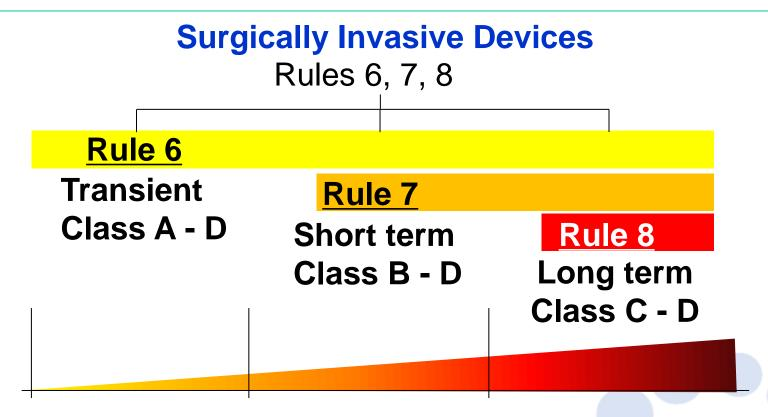
asive

AUTHORITY

NAL HEALTH and SAFETY

11

Duration of Device Contact with Body



The Risk Class of a medical device is determined by a combination of factors

Duration of Device Contact with Body

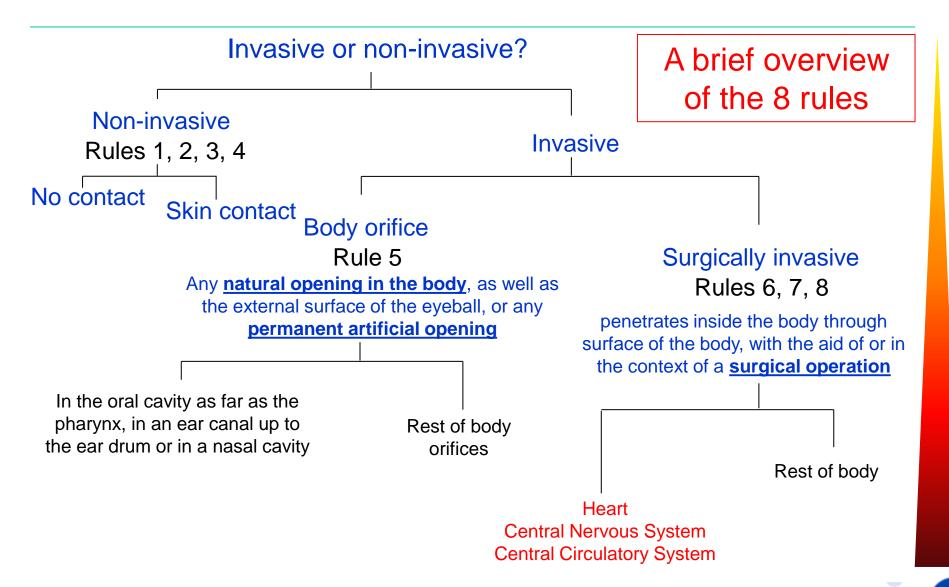
Definitions of contact duration:



Note: If device in use is to be replaced **immediately** by the same or an identical device, this shall be considered as an extension of the continuous use of the device

E.g.: Feeding tubes or uretheric catheters that are routinely replaced

Non-invasive & Invasive



Rules 9-12: Active Devices

Delivery of Energy or Medicinal Products

What is an Active Medical Device?

Operation depends on a source of power not generated directly by the human body or gravity

Active Devices fall into 4 categories:

- Active **Therapeutic** Devices
- Active **Diagnostic** Devices
- Active devices intended to exchange substances with the body
- Other Active Devices

Rules 9-12: Active Devices

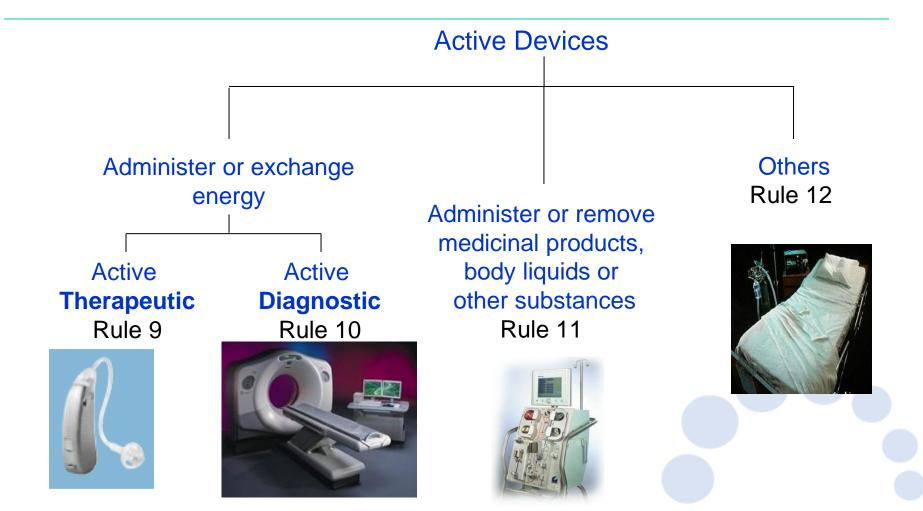


Image Sources: US FDA CDRH 2005 Strategic Plan Chile APEC Presentation 2006

Active Devices

Active Therapeutic Devices (Rule 9):

- Administer or exchange energy <u>CLASS B</u>
 Hearing aids
- In a potentially hazardous way <u>CLASS C</u> Lasers and electrosurgical generators, defibrillators



Image source: Chile APEC Presentation 2006

Active Diagnostic Devices (Rule 10):

- Illuminate with visible or infra-red light <u>CLASS A</u> Surgical lamp, examination lights
- Supply ionising radiation <u>CLASS C</u>
 X-rays, radioactive isotope-containing devices



Rule 9 - 'Potentially hazardous'

The term 'potentially hazardous manner' refers to: characteristics of the device

NOT the competence of the user.



Examples:

Electrical energy

High frequency electrosurgical generators

External defibrillators

Transcutaneous electrical nerve (TENS)

Ultrasound

Lithotriptors

Diagnostic ultrasound



Light

Class III Lasers (surgical laser)

Intense Pulse Light (Check output, J/cm2)

Dental curing light

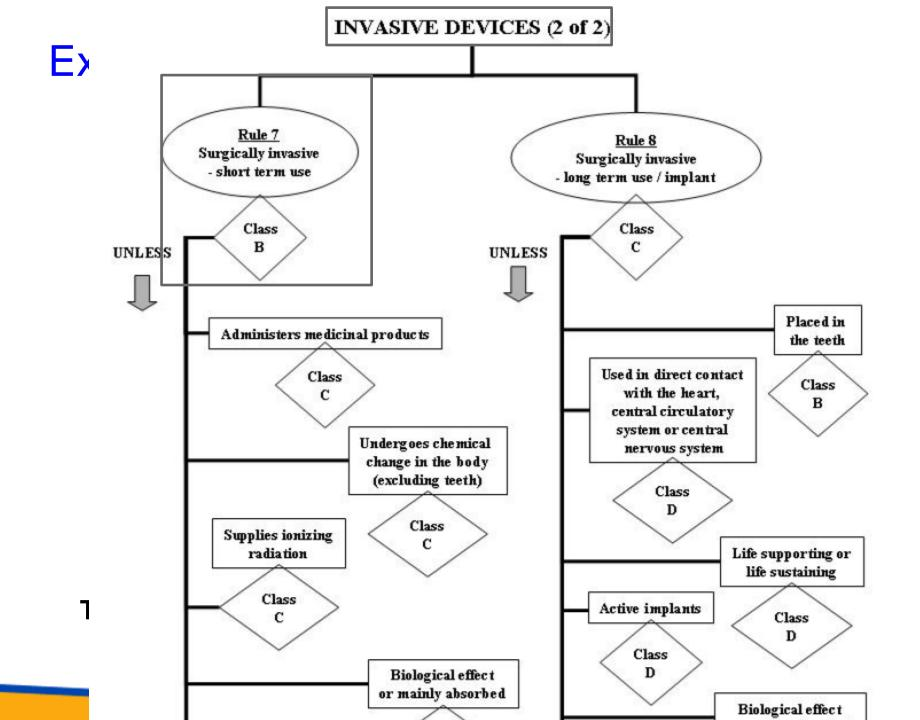
Rule 10 – Critical vs Non-critical

Active Diagnostic Devices that:

Measure vital physiological processes

Vital physiological processes include: respiration, heart rate, cerebral functions, blood gases, blood pressure & body temperature

Non-critical conditions	Critical conditions
Class B	Class C
Routine check ups and in self-monitoring	Surgery monitoring, intensive or emergency careMonitors/alarmsContinuous monitoring
Digital thermometers, non-continuous BP monitors	Vital sign monitoring systems



Active devices intended to exchange substances from the body (Rule 11)

- Administer or remove medicinal products, body liquids or other substances - **CLASS B**
- Done in a potentially hazardous manner CLASS C
- Depending on:
 - Substances involved Saline, analgesic, insulin, chemotherapy drugs
 - Part of the body concerned Central nervous system, Systemic circulation
 - Mode and route of administration Intravascular, intraperitoneal, enteral



Image source: US FDA CDRH 2005 Strategic Plan

Other Active Devices (Rule 12)

All other active devices not covered in Rules 9, 10, 11 (Rule 12) - CLASS A

Examples:

- Powered hospital beds & wheelchairs
- Powered equipment for the recording, processing, viewing of diagnostic images
- Dental curing lights

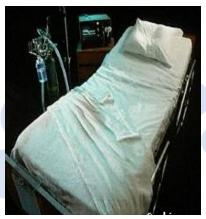


Image source: Chile APEC Presentation 2006

Rules 13-17: Additional Rules

Additional Rules:

Product Type	Rule
Combination Product	13
Non-viable Biological Product	14
Disinfectors/ Sterilisers	15
Contact Lens Solutions	16
Contraceptive	17

Devices Incorporating a Medicinal Product (Rule 13)

- Medicinal product intended to <u>assist</u> function of the device
- Product should not achieve its <u>primary</u> intent by pharmacological, immunological or metabolic means (If it does, it is not a medical device!)
- Special <u>CLASS D</u> medical device

Medical Device + Registrable Medicinal Product



Device-Drug Combination Product

E.g. Silver-incorporated dressings, drug-eluting stents/balloon catheters, dermal fillers with anaesthetics

"My medical device contains a well-established medicinal product"

The intended use of a medicinal product incorporated in a medical device may differ from its approved use as a medicinal product alone.

Aspirin

Pain relief Regulatory approval in 1980



Coronary Stent

Regulatory approval in 1986

COMBINATION

Aspirin-coated Stent

Aspirin is intended to promote tissue healing process

Different intended use




Image source: Chile APEC Presentation 2006

Biological Products (Rule 14)

Devices incorporating non-viable cells, tissues or derivatives from animal, microbial or recombinant origin

- Examples: collagen, heparin, hyaluronic acid
- Risk of disease transmission e.g. Bovine Spongiform Encephalopathies Incurable, Death
- Thus CLASS D



Source: Chile APEC Presentation 2006

Disinfectors/ Sterilisers (Rule 15)

Intended for disinfection / sterilisation of medical devices Washer disinfectors & Autoclaves

- ❖ Not end-point disinfection CLASS B
- End-point disinfection / sterilisation CLASS C

Risk of disease transmission

Safety & efficacy of sterilisation equipment is crucial



Source: Chile APEC Presentation 2006

Contact Lens Solutions (Rule 16)

Intended for disinfecting / cleaning / rinsing / hydrating contact lenses - CLASS C

Risk of infection or irritation to eye

Efficacy the contact lens solutions crucial in ensuring safe

use of contact lens



Source: Chile APEC Presentation 2006

Contraceptive devices (Rule 17)

- Prevention of contraception and/or sexually transmissible diseases, e.g. Condoms, intra-uterine contraceptive devices
- Transient or short term CLASS C,
- ❖ Long-term or implantable CLASS D



Image source: Chile APEC Presentation 2006

Who Classifies?

Risk Class is determined by:

- The intended purpose assigned by the manufacturer to the device
- The highest possible applicable class, If a device can be classified according to several rules

NOT

- The class assigned to other similar products
- The particular technical characteristics of the device
 - E.g.: 2 sutures that have the same composition may well have different intended purposes



Steps to Risk Classification

- 1. Product owner's intended use & indications
- 2. Determine characteristic of device:

Section	Rules
Non-invasive (incl. skin wound)	1 - 4
Invasive	5 - 8
Active devices	9 - 12
Additional rules	13 - 17
- Combination	
- Biological	
- Disinfector/Steriliser	
- Contact Lens Solution	
- Contraceptive	

3. From all applicable rules, <u>highest risk class</u> is to be assigned.

To be the LEADING INNOVATIVE AUTHORITY

Device claims examples

Catheter

Claim 1:

For transient use...

Claim 2:

... and directly placed into the superior vena ca

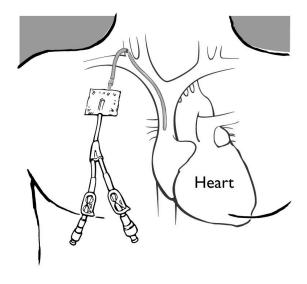
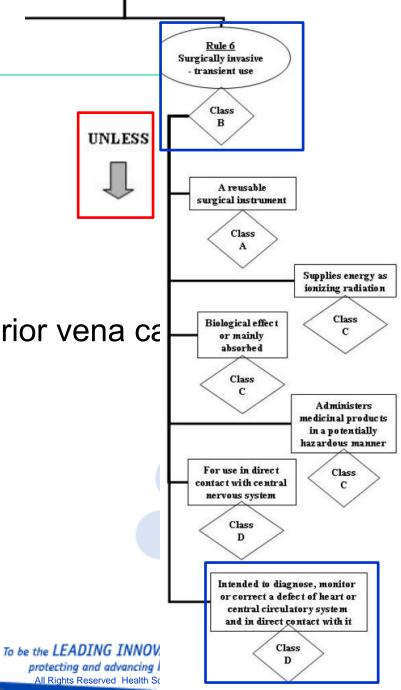


Image source: http://uwmedicine.washington.edu



INVASIVE DEVICES (1 of 2)

Device claims examples

EEG monitor

- Claim 1:
 - Active diagnostic device to characterize
- Claim 2:
 - ...with electrodes directly implanted into

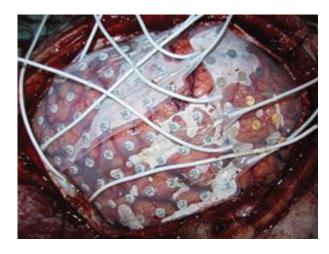
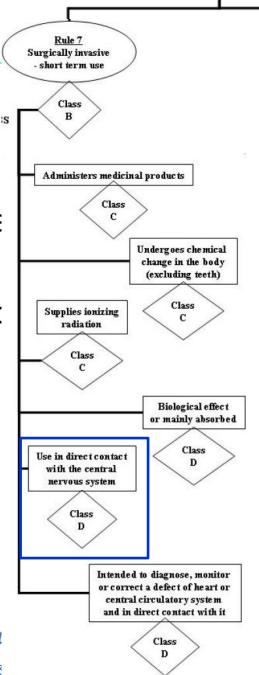


Image source: www.chw.org





Thank You

